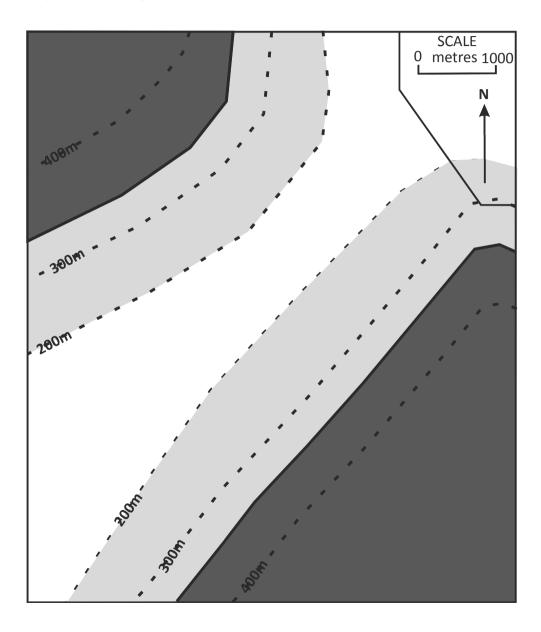

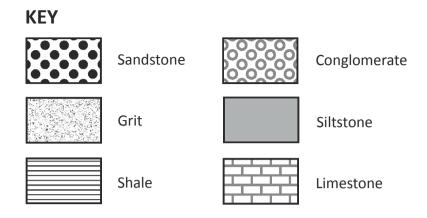
## **Exercise worksheet 3: Basic Cross Sections**

Example: Work through this example with the presentation for exercise 3.







**Problem**: Work through this problem by yourself then review the presentation for the answers.

## Questions

Geological outcrops are shown in the NW corner of the map.

- Complete the geological outcrops over the whole map.
- Draw a vertical columns showing each of the beds in stratigraphic order and to scale (use a scale of 1cm = 100m). Indicate the actual thickness of each bed.
- Draw a section along the line A-B.

